



LUMINAIRE MODEL

LID SQUARE LED 25W CATALOGUE GROUP

10430

COUNTRY OF ORIGIN

MADE IN P.R.C.

LIGHT SOURCE **LED**

LIGHT SOURCES TYPE Integrated

MAXIMUM WATTAGE 25W

LAMP INCLUDES SOURCE OF LIGHT Yes ΙP **IP20**

Interior use

ENERGY EFFICIENCY CLASS Ε

LIFETIME 30000h



PACKAGE DIMENSIONS

17cm/17cm/5cm

(L/W/H)

NET/GROSS WEIGHT 0.26kg/0.33kg

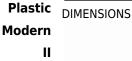
ASSEMBLY METHOD Direct assembly

LEADING/SUPPLEMENTARY COLOR White **MATERIALS**

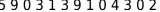
STYLE

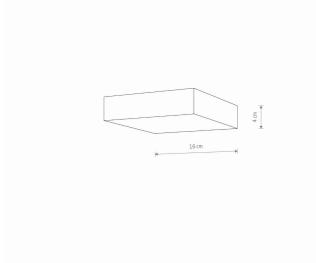
ELECTRICAL SECURITY CLASS

POWER SUPPLY ~220-230V/50/60Hz









Item No.	POWER	COLOR TEMP	LUMEN	BEAM ANGLE	CRI	IP	LED BRAND	DRIVER BRAND	LIFETIME	WARRANTY
10430	25W	4000K	2100lm	120°	>80	IP20	_	_	30000h	_