









Conceived for average-size settings and areas in the home, GT5 and GT6 are two ribbon pendant shades that are capable of lending character to any venue by dint of merely being there.

Ever since the early 1990s, Santa & Cole has championed the use of ribbon shades to embellish all manner of light sources, exploring textiles and experimenting with colours and tones (they even enlisted the help of Raw Color studio). The GT5 was the first in the collection arising as an alternative to the use of continuous textile, methacrylate and cardboard shades. It was followed by the GT6 and, later on, the larger GT7, GT1000 and GT1500, designed for use in public venues owing to their large dimensions. This is a colourful family that is able to change its scale without losing its essence.

General description:

2 lampshade options: GT5 / GT6.

Circular metallic canopy satin nikel or textured white, black finished for a double or simple lamp socket.

Suitable for side entry adaptor.

Lower disk in translucent white PVC:

(A) GT5: Ø 40cm / 15.7" (B) GT6: Ø 36cm / 14.2"

Suitable for Junction Box Ø 11,7 cm / 4.6" ((UL market).

Electric cable length: 3 m / 118.1"

Available colours:



GT5, GT6

Terracotta Raw Color



Mustard Raw Color ribbon





GT5, GT6 Green Raw Color ribbon



Light source:

Recommended light sources: 1 x / 2 x LED bulb 10 W Other light sources: Máx. 100 W E27 - E26

(Max. hgt. 130 mm / 5.1")

Light source not included. Compatible with bulbs of the Energy efficiency class (E.E.C): A⁺⁺... E. Suitable only for indoor use. Always use the light source recommended or equivalent.

Input voltaje: 100, 120, 230 Vac.

(50 Hz / 60 Hz). According to destination

GT5/GT6

Santa & Cole Team. 1994 Pendant lamp



Approximate weight (unpacked):

6,2 kg / 13.6 lb

Regulations:

CE

UNE-EN 60598 UNE-EN 55015 UNE-EN 60529

UL Dry location only UL-1598 E-353545

Maintenance:

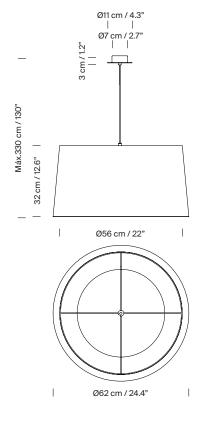
Clean with a smooth cloth. Do not use ammonia, solvents or abrasive cleaning products.

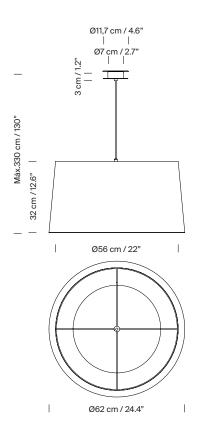
Others:

The lamp is delivered in different packages.

The assembly instructions are delivered with the product.

Model A: GT5 (sizes in cm)

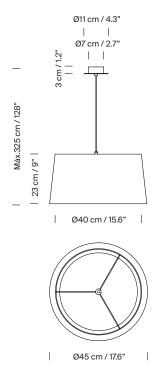


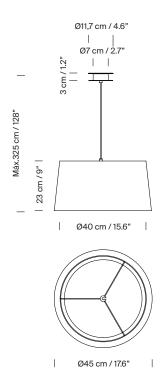






Model B: GT6 (sizes in cm)





c (UL) us

Collection:

Table lamps



Trípode G6 / M3

Floor lamps



Trípode G5

Pendant lamps



(€

GT5/GT6



GT7



GT1000 / GT1500

Wall lamps



Comodín